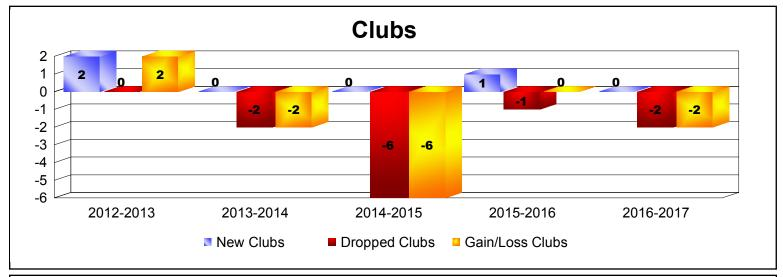
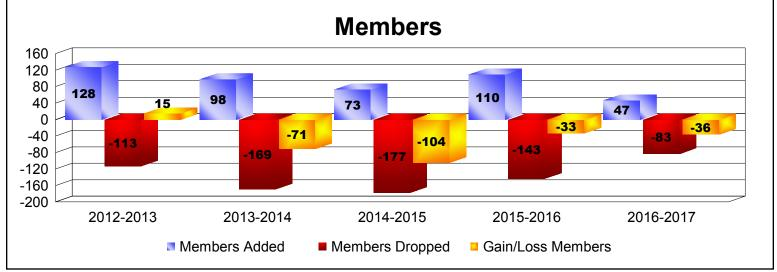
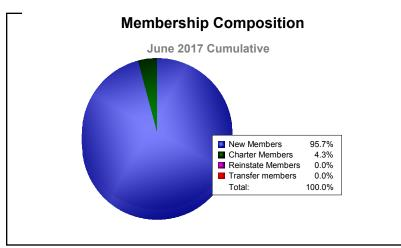
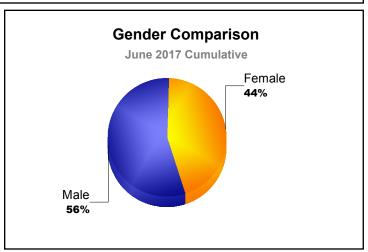
District 130 As of June 2017 Cumulative

Year	New Clubs	Dropped Clubs	Gain/ Loss Clubs	New Members	Charter Members	Reinstate Members	Transfer Members	Total Member Added	Total Members Dropped	Gain/ Loss Members
2012-2013	2	0	2	75	41	12	0	128	-113	15
2013-2014	0	-2	-2	84	9	4	1	98	-169	-71
2014-2015	0	-6	-6	69	1	1	2	73	-177	-104
2015-2016	1	-1	0	72	34	3	1	110	-143	-33
2016-2017	0	-2	-2	45	2	0	0	47	-83	-36
Average	1	-2	-2	69	17	4	1	91	-137	-46









MBR0065 Page 1 of 1 7/21/2017 12:52:14PM